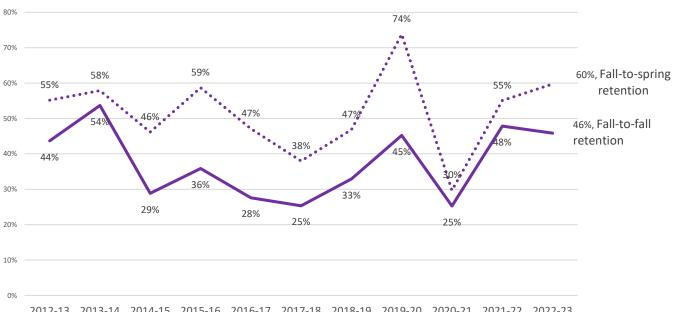
## LBHC Retention Rates (2012 through 2023)

Fall-to-spring retention definition: The percent of new students enrolled in the fall semester who return the following spring semester.

Fall-to-fall retention definition: The percent of new students enrolled in the fall semester who return the following fall semester or earned a certificate by the end of the summer semester.

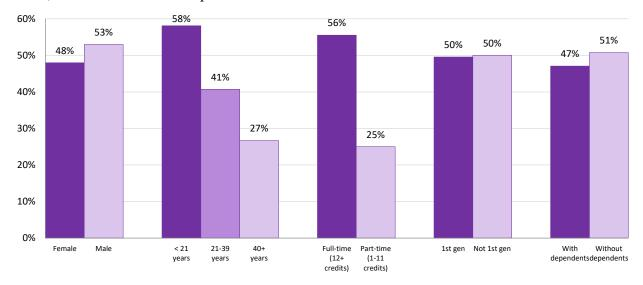
## Fall-to-spring and fall-to-fall retention rate



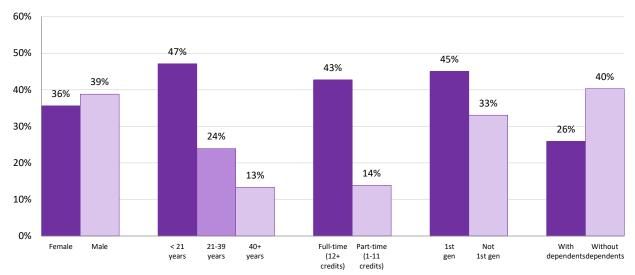
2012-13	2013-14	2014-15	2015-16	2016-17	2017-18	2018-19	2019-20	2020-21	2021-22	2022-23

	# of new students enrolled in the fall		-spring		Fall-to-fall retention		
Year	semester	#	%	#	%		
2012-13	87	48	55%	38	44%		
2013-14	95	55	58%	51	54%		
2014-15	52	24	46%	15	29%		
2015-16	92	54	59%	33	36%		
2016-17	87	41	47%	24	28%		
2017-18	79	30	38%	20	25%		
2018-19	79	37	47%	26	33%		
2019-20	42	31	74%	19	45%		
2020-21	91	27	30%	23	25%		
2021-22	69	38	55%	29	48%		
2022-23	72	43	60%	33	46%		
Avg last 5 years	353	176	50%	134	38%		

**Disaggregated average fall-to-spring retention rate for the past 5 years (50%):** Of the 353 new students who enrolled in a fall semester from 2018 through 2022, the % who were retained or earned a certificate disaggregated by gender, age, full-time/part-time status, first generation status, and with or without dependent status.



**Disaggregated average fall-to-fall retention rate for the past 5 years (38%):** Of the 353 new students who enrolled in a fall semester from 2018 through 2022, the % who were retained or earned a certificate disaggregated by gender, age, full-time/part-time status, first generation status, and with or without dependent status.



## Retention rates - disaggregated

